

Effects of RAP sizes, Laboratory Mixing Methods on the Performance of Recycled Hot Asphalt Mixture

PhD Thesis by Viet Hung Nguyen Supervised by Prof. Gordon Airey

Work presented by Dr James Grenfell





- Brief summary of literature review
- Experimental procedure
- Tensile Stiffness
- Binder properties
- Further analysis of mixing using image analysis and tensile stiffness





• Brief summary of literature review

NTEC

Summary of Findings from the Literature

- The viscosity estimation of RAP/virgin blend is inaccurate
- Complete blending assumed in design and laboratory evaluation might not occur in the production process — the design may overestimate the quality of the hot recycled asphalt mixture



Research Objectives

- To study the factors affecting the inaccuracy of viscosity estimation for recycled bitumen blends
- To study the effects of RAP sizes on the performance of recycled hot asphalt mixtures
- To study the effects of RAP/Superheated virgin aggregate mixing time on the performance of recycled hot asphalt mixture
- To study the moisture sensitivity of recycled hot asphalt mixture related to mixing time and RAP sizes
- To study the effect of diffusion on stiffness modulus of hot recycled asphalt mixture related to mixing time and RAP sizes





- Brief summary of literature review
- Experimental procedure



Experimental Procedure

Material

RAP materials

- DBM 10 (BS 4987-1:2005) target air void 8%, artificially aged in force draft oven at 85°C for 120 hours
- Size 40 mm: manually broken, visual size adjustment
- Size 20 mm: broken mechanically by crusher

Recycled mixture

- DBM 10, target air void 4%
- 40% RAP
- Virgin binder: Pen 160/220

Note: If the the complete blending occurs, the Recycled mixture will be the same as DBM 10 made with Pen 70/100





Field Simulation method (FS)

- RAP materials, both large (LR) and small size (SR), are conditioned at room temperature. The room temperature is maintained by thermal control system at 25°C.
- Virgin aggregate is superheated at 215°C for 8 hours.
- Rejuvenator is preheated at 135°C for 2 hours.
- The mixer temperature is maintained at 135°C.
- RAP material is mixed with superheated virgin aggregate for 2, 4, 6, 8 minutes.
- The combination of RAP and virgin aggregate is then blended with virgin binder for 2 minutes.



SHRP method


- RAP materials, both large (LR) and small size (SR), are conditioned at 110°C for 2 hours.
- Virgin aggregate is conditioned at 150°C for 8 hours.
- The mixer temperature is maintained at 135°C.
- Preheated RAP material is mixed with preheated virgin aggregate for 30 seconds in the mixer maintained at 135°C.
- The combination of RAP and virgin aggregate is then blended with virgin binder for 2 minutes.





RAP size after 2 minutes RAP/superheated virgin aggregate mixing time
NTEC





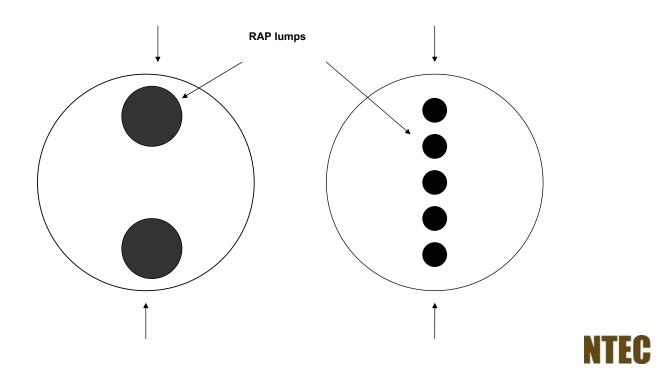
RAP size after 8 minutes RAP/superheated virgin aggregate mixing time
NTEC

Overview

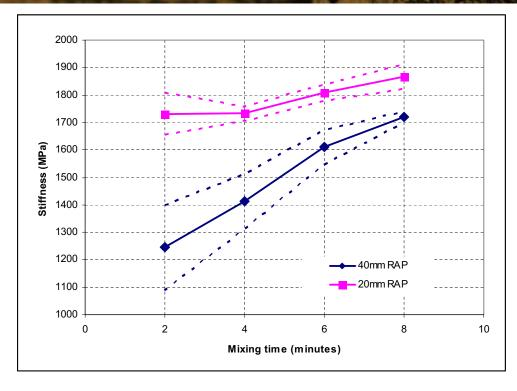
- Brief summary of literature review
- Experimental procedure
- Tensile Stiffness

NTEC

Measuring stiffness of specimens with different RAP lump sizes



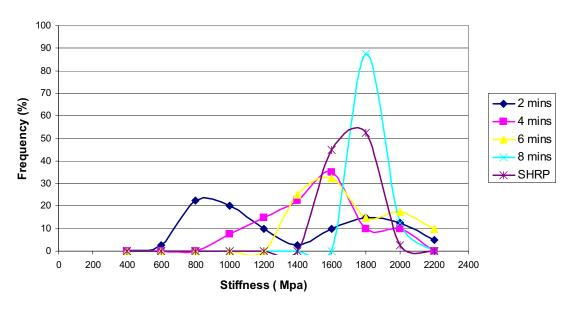
Mean with 95% confidence of 20 and 40mm RAP recycled mixture with different mixing times





Stiffness Distribution

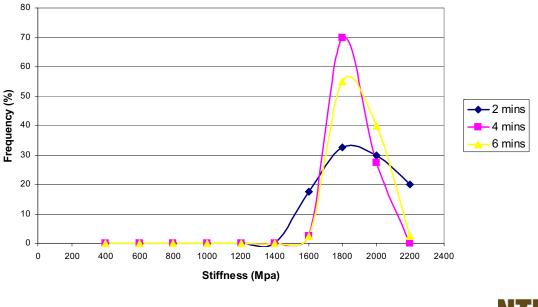
RAP size 40 mm





Stiffness Distribution

RAP size 20 mm



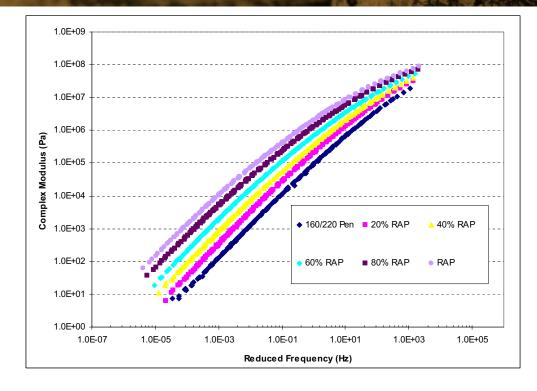


Overview

- Brief summary of literature review
- Experimental procedure
- Tensile Stiffness
- Binder properties

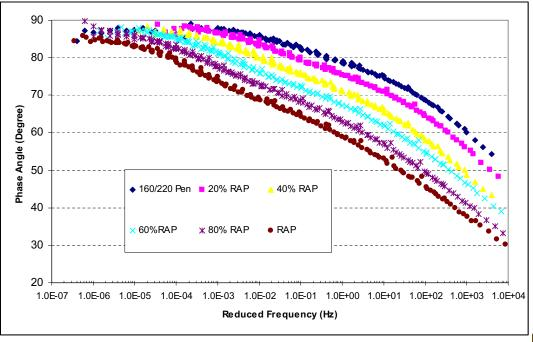


Complex modulus versus frequency with different proportion of RAP binder



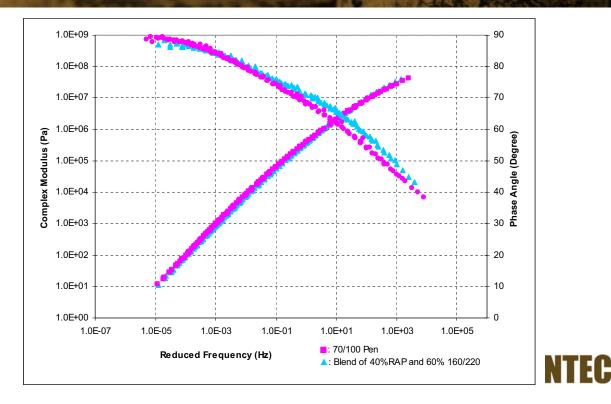
NTEC

Phase Angle versus frequency with different proportion of RAP binder

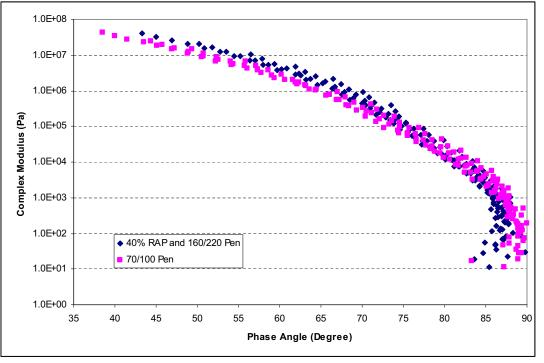




Complex viscosity and phase angle versus frequency of 70/100 Pen and recycled asphalt



Black diagram of 70/100 Pen and recycled asphalt





Overview

- Brief summary of literature review
- Experimental procedure
- Tensile Stiffness
- Binder properties
- Further analysis of mixing using image analysis and tensile stiffness


NTEC

Mixing process

- Step 1: Virgin aggregate is superheated to 215°C for 8 hours. Virgin binder is preheated at 135°C for 2 hours
- Step 2: RAP, (large (LR), small sizes (SR), blended with superheated virgin aggregate at ambient temperature at 135°C for different durations. For large RAP (LR) these are 2, 4, 6, 8 and 1, 2, 4, 6, 8 minutes for small RAP (SR).
- Step 3: blend of RAP and virgin aggregate is mixed with virgin binder for 2 minutes. Virgin binder stirred to prevent settlement of iron oxide.



Mexphalt



Images taken by X-Ray scanner and normal digital camera of Shell Mexphalte C dyed by 10 % iron oxide and RAP binder


Visual assessment for segregation



Small particles tend to move downward to the bottom during mixing process



Visual assessment for segregation



Large RAP Mixture – 2 minutes mixing time

